APPENDIX 6

Design Data for Electric Multiple Units (EMU)

- M-7 Long Island Railroad
 - Montreal EMU
 - Gallery Car

Suburban & Regional Transpor

Electric Multiple Unit — M-7

New York, US/

Under joint agreement to the Metropolitan Transportation Authority / Long Island Rail Road (LIRR) and the Metro-North Railroad (MNR), Bombardier Transportation is providing Electric Multiple Unit (EMU) M-7 commuter cars to LIRR to begin replacement of its Metropolitan M-1 commuter car fleet.

Chartered in 1834, the Long Island Rail Road is the largest Commuter Rail system in North America.

Bombardier's new Electric Multiple Units, its first railcar contract for the LIRR, will service the Long Island commuter lines, constituting 80% of the system.

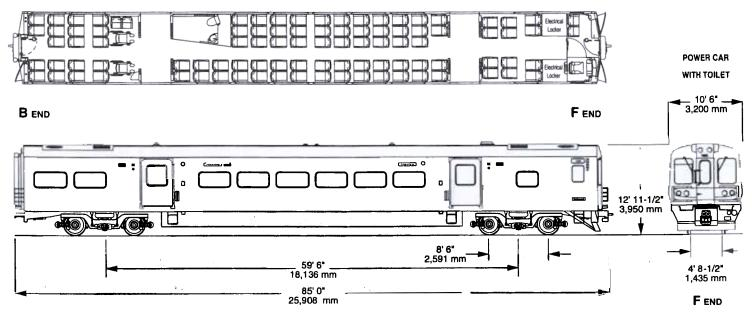


The units are equipped with Bombardier's renowned stainless steel carbodies for long life and low maintenance, and asynchronous AC motors featuring state-of-the-art IGBT (isolated gate bipolar transistors) inverters. Use of outboard-bearing bolsterless fabricated bogies offers considerable weight savings over cast bogies.

The interior of the LIRR'
"Car of the Future" was designed with the input of the passenger and employees and includes at ADA compliant toilet, cellulatelephone and wide, single-leasliding doors for ease of entry and exit.

BOMBARDIER TRANSPORTATION





GENERAL DAIA	
type of vehicle	electric multiple unit
operator	Metropolitan Transportation Authority
	Long Island Railroad
order date	May 1999
quantity	113 power cars without toilet
• •	113 power cars with toilet
train consist	up to 14 cars

CENEDAL DATA

acceleration rate, initial (service)

braking rate, nominal (emergency)

braking rate (service)

buff load

DIMENSIONS AND WEIGHT	Metric	Imperial
length over coupler	25,908 mm	85' 0"
width over side sheets	3,200 mm	10' 6"
rail to roof height	3,950 mm	12' 11 ½"
rail to top of floor height	1,295 mm	51"
rail to top of height	4,039 mm	13'3"
doorway width	1,270 mm	50"
doorway height	1,981 mm	6' 6"
floor to high ceiling height	2,261 mm	89"
floor to low ceiling height	2,007 mm	79"
wheel diameter	914 mm	36"
truck wheelbase	2,591 mm	102"
truck centre distance	18,136 mm	59' 6"
track gauge	1,435 mm	4' 8 ½"
car weight (empty)		
- power car without toilet	58,200 kg	125,300 lb
- power car with toilet	56,835 kg	128,300 lb
PERFORMANCE AND CAPACITY	Metric	Imperial
maximum service speed	160 km/h	100 mph

wheelchair locations	2
passenger per car (seated)	under design
passengers per car (standing) crush load	under design

TECHNICAL CHARACTERISTICS

- power fed by third rail: 400-900 Vdc
- auxiliary voltages: 230 Vac / 3 ph / 60 Hz 72 Vdc
- AC traction motor: 265 hp (200 kW)
- dynamic and pneumatic (tread & disc) braking system
- coil spring primary suspension
- air-bag secondary suspension
- stainless steel carbody
- fabricated steel frame trucks
- automatic parking brake
- forced-air ventilation
- air-conditioning capacity of 18 tons
- electric strip heaters
- ADA compliant toilet room (B car)
- vacuum sewage system (B car)
- communication system with visual signs
- cellular telephone (B car)
- event recorder
- cab signal / ATC
- cab end: automatic coupler (mechanical, pneumatic and electrical type N-6A)
- non-cab end: semi-permanent drawbar
- · four single-leaf doors
- hinged-end doors
- on-board computer-controlled diagnostic system

BOMBARDIER TRANSPORTATION



1101 Parent Street, St. Bruno, Québec, Canada J3V 6E6 • Telephone 1 (450) 441-2020

0.9 m/s²

1.3 m/s²

1.4 m/s²

3,560 kN

• Austria - Tel.: (43-1) 25 110 • Belgium - Tel.: (32-50) 40 11 11 • Canada - Tel.: 1 (613) 384-3100 • Czech Republic - Tel.: (42-0425) 802 111

2.0 mphps

3.0 mphps

3.2 mphps


800,000 lb

- France Tel.: (33-3) 27 23 53 00 Germany Tel.: (49 30) 6793-0 Mexico Tel.: 52 (5) 209-67-00 People's Republic of China Tel.: 8610-8529-9100
- Switzerland Tel.: (41 21) 967 0505 United Kingdom Tel.: (44-1-924) 271 881 United States Tel.: 1 (212) 682-5860


Suburban & Regional Transpor

Electric Multiple Uni

Montréal, Canada



An impressive result of Bombardier's ongoing research and development activities, the Electric Multiple Units (EMUs) delivered to the Société de transport de la Communauté urbaine de Montréal feature technological advances that make them safe, reliable, high-performing and economical. Technical innovations and improvements include:

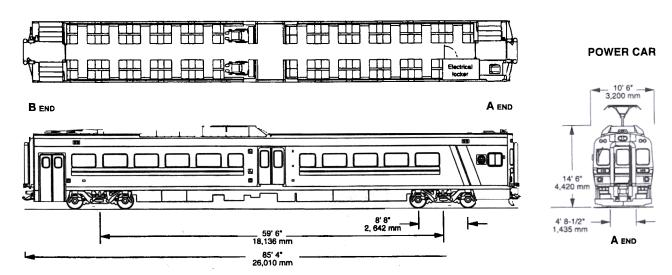


- A propulsion system that uses asynchronous alternating current motors – requiring less maintenance than direct current motors.
- Outboard bearing bogies which are considerably lighter than casted bogies and provide a smoother ride at higher speeds.
- Wide side doors at both hig and low platform levels t allow quick loading/unloadin and to eliminate the need for stepwell trap operation.

These modern units are in revenue service on the Montréal Deux-Montagnes commuter line

BOMBARDIER *TRANSPORTATION*





GENERAL DATA

type of vehicle electric multiple unit operator Société de transport de la Communauté urbaine de Montréal date of order June 1992 quantity 29 power cars 25 trailer cars 4 trailer cars with cab train consist up to five married pairs

	-	_
DIMENSIONS AND WEIGHT	metric	imperial
length over coupler	26,010 mm	85' 4"
width over side sheets	3,200 mm	10' 6"
rail to roof height	3,937 mm	12' 11"
rail to top of floor height	1,295 mm	51"
rail to top of equipment height,		
except pantograph	4,420 mm	14' 6"
doorway width (side centre doors)	1,270 mm	50"
doorway height (side centre doors)	1,905 mm	6' 3"
doorway width (side end doors)	1,219 mm	48"
doorway height over first step (side end doors	2,413 mm	7' 11"
floor to ceiling height (high ceiling)	2,159 mm	7' 1"
floor to ceiling height (low ceiling)	2,006 mm	6' 7"
wheel diametre	864 mm	34"
truck wheel base	2,642 mm	8' 8"
truck centre distance	18,136 mm	59' 6"
track gauge	1,435 mm	4' 8-1/2"
car weight (empty)		
- power car	57,169 kg	126,000 lb
- trailer car	44,465 kg	98,000 lb
- trailer car with cab	45,372 kg	100,000 lb

• dynamic and pneumatic (tread) braking system

- coil springs primary suspension
- · air-bag secondary suspension
- stainless steel carbody
- fabricated steel frame trucks
- manual parking brake
- forced-air ventilation (trailer car and cab)
- air-conditioning capacity of 13 tons
- electric strip heaters
- type H tightlock coupler
- sliding side centre doors

maximum design speed

maximum service speed

- swing plug side end doors
- 1 hinged end door (A end car with cab)

PERFORMANCE AND CAPACITY

on-board computer-controlled diagnostic for propulsion and braking systems

metric

120 km/h

109 km/h

imperial 75 mph

68 mph

acceleration rate, initial (service)		2.4 km/h/s	1.5 mphps
braking rate (service)		3.2 km/h/s	2.0 mphps
braking rate, nominal (emergency)		4 km/h/s	2.5 mphps
buff load		3,558 kN	800,000 lb
wheelchair locations			
- power car	2		
- trailer car with cab	2		
double bicycle racks (summer)			
- trailer car			
- trailer car with cab	2		
passengers per car (seated)		summer	winter
- power car		88	88
- trailer car		88	92
- trailer car with cab		80	88
passengers per car (standing) crush load		126	126

TECHNICAL CHARACTERISTICS


- power fed by catenary 25 kV / 1 ph / 60 Hz
- auxiliary voltage 700 Vac / 1 ph / 60 Hz
- 480 Vac / 3ph 60 Hz 120 Vac / 60 Hz 37.5 Vdc
- AC traction motor 380 hp (continuous rating)





1101 Parent Street, St. Bruno, Québec, Canada J3V 6E6 • Telephone 1 (450) 441-2020

- Austria Tel.: (43-1) 25 110 Belgium Tel.: (32-50) 40 11 11 Canada Tel.: 1 (613) 384-3100 Czech Republic Tel.: (42-0425) 343 190
- France Tel.: (33-3) 27 23 53 00 Germany Tel.: (49 30) 6793-0 Mexico Tel.: 52 (5) 209-67-00 Switzerland Tel.: (41 21) 967 0505
- United Kingdom Tel.: (44-1-924) 271 881 United States Tel.: 1 (212) 682-5860

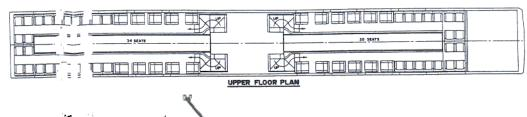


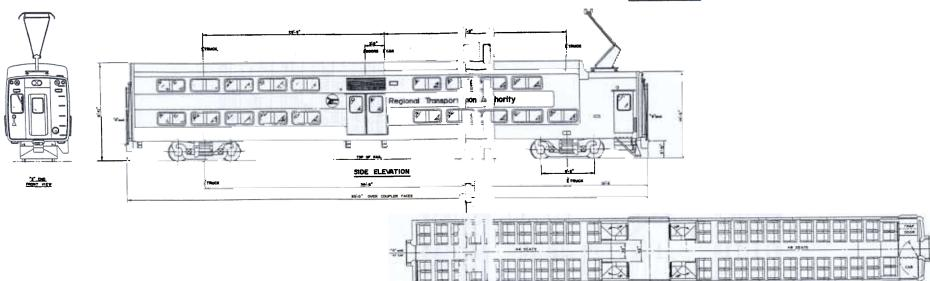
SELF PROPELLED GALLERY CAR

Op ated by the Illinoi C ntral Gulf Ra Iroad



Bombardier Inc.
Transportation Equipment Group






SPECIFICATIONS

pe of Vehicle: Self-propelled gallery c			
Operator: Illinois Central		Gulf Railroad	
DIMENSIONS	Metric	Imperial	
Length, over coupler faces	25.908 m	85'0"	
Width, over threshold plates	3.200 m	10'6"	
Width, doorway	1.994 m	6' 61/2"	
Height, rail to roof	4.826 m	15' 10"	
Height, rail to floor	1.310 m	4' 3%16"	
Minimum pantograph operating height	4.978 m	16′ 4″	
Maximum pantograph operating height	7.518 m	24' 8"	
Doorway height	2.032 m	6' 8"	
Wheel diameter (new/worn)	0.914 m/0.838 m	36"/33"	
Truck wheelbase	2.591 m	8' 6"	
Truck centers	18.136 m	59' 6"	
Frack gauge	1.435 m	4' 81/2"	
VEIGHT AND CAPACITY	Metric	Imperial	
Empty weight	63500 kg	140 000 lb	
Gross weight (normal)	74470 kg	164 180 lb	
Crush load weight	81500 kg	179 680 lb	

Buff load	363 000 kg	800 000 lb
Number of seats (upper/lower)	64/92	64/92
Total number of passengers (normal)	156	156
Total number of passengers (crush)	256	256
PERFORMANCE CHARACTERI TICS	Metric	Imperial
Maximum speed	120 kmh	75 mph
Acceleration rate (from 0 mph to 30 m	0.61 m/s	1.36 mphos
Braking rate — service (from 50 mpl to 15 mp	0.67 m/s ²	1.50 mphps
Braking rate — emergency (from 60 mph to 0 mnh)	1.01 m/s ²	2.25 mphps
Jerk limit	0.89 m/s1	2 mphpsps
Minimum radius horizontal	97.5 m	320'
Minimum radius vertical (crest)	610 m	2000′
Minimum radius vertical (sag)	610 m	2000′
FLECTRICAL SYSTEM		
Nominal line voltage	1500 VDC	
Low voltage power supply	MA set 30, 20	3 VAC and 72 VDC
Traction motor, cont. rating	GE#1258, 150 750 VDC	hp (112 kw) at
Traction motor, 1-hr rating	160 hp (119 kg	w) at 750 VDC
Number of motors/truck	Two	

LOWER FLOOR PLAN

4.07:1
GE#GA66, parallel drive
GSI, cast steel frame
Steel coil springs
Air
Hydraulic and electro-dynamic
Motor driven cam
Pantograph
High
Yes
Yes
Yes
LAHT steel
Two
Two







Lower level interior

Central Gulf Railroad's com 131 such cars in 1970, ara passenger ratio, but make rat cars.

The Highliners were design by the St.Louis Car Company for operation on the Illinois muter lines in the Chicago area. Following the initial order of additional 36 cars were ordered from Bombardier in 1976 and placed into service be inning in 1978. The cars not only offer a low weight-toore efficient use of manpower than conventional single level

The car bodies, constr seated passengers, both of level for ticket taking, etc. A of the car.

cted of low alloy - high tensile steel, feature two levels for which may be monitored by railroad personnel from the first cess to the upper level is via stairwells located at the center

Used in commuter ser Chicago. One route, South C Blue Island, operates for a

rice, the cars serve numerous communities to the south of icago, operates on a boulevard median strip while another, to onsiderable distance on single track.

The cars have been des 🚡 Chicago, with temperature

ned and built to operate in the severe winters experienced in of -20°F and snowfalls of 20 inches and more.



Bombardier Inc. Transportation Equipment Group

1101 Parent Street St-Bruno, Quebec, Canada J3V 6E6 Phone: (514) 441-2020

Facsimile: (514) 441-1515